## Overview



## Survey of Japanese-Affiliated Firms in Asia and Oceania (FY 2009 Survey)

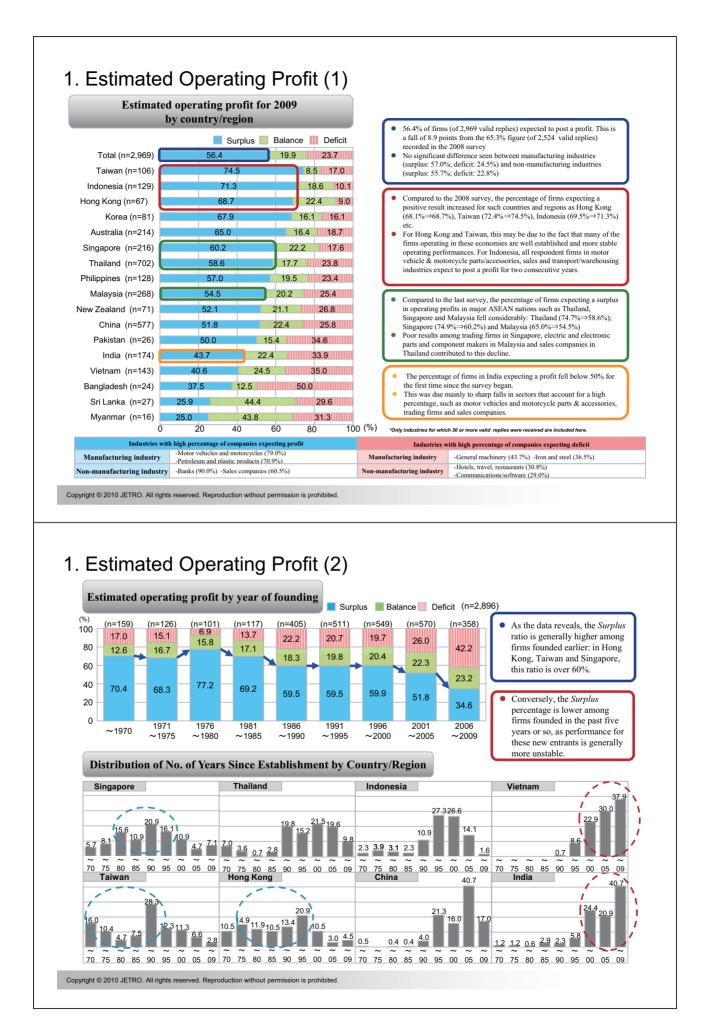
## February 2010 Asia and Oceania Division **Overseas Research Department** Japan External Trade Organization (JETRO)

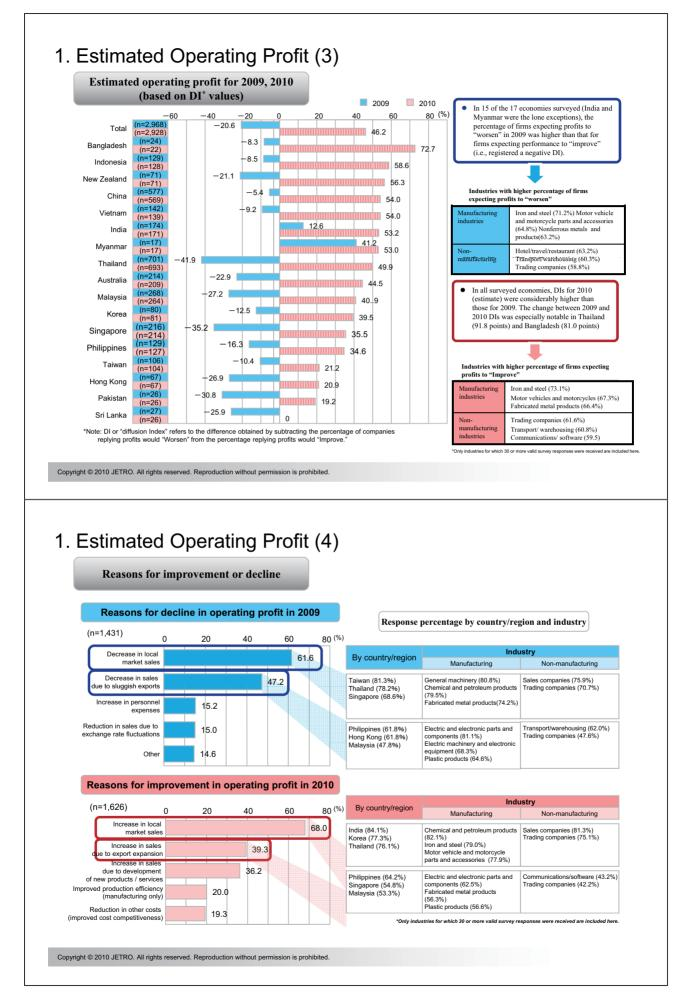
Copyright © 2010 JETRO. All rights reserved. Reproduction without permission is prohibited.

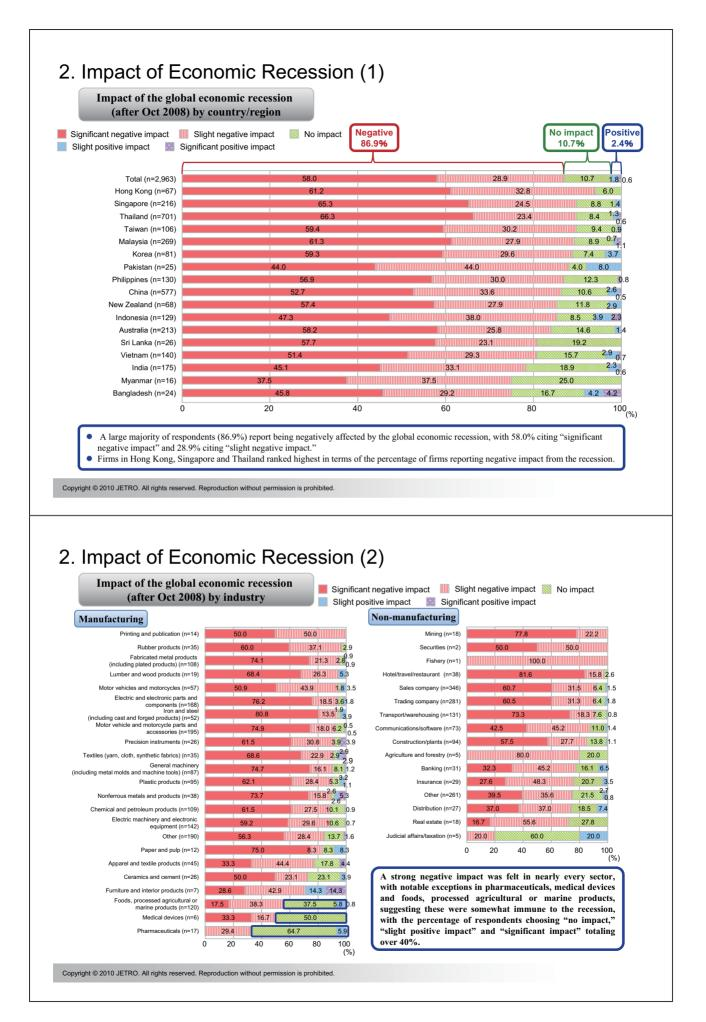
## Survey Summary

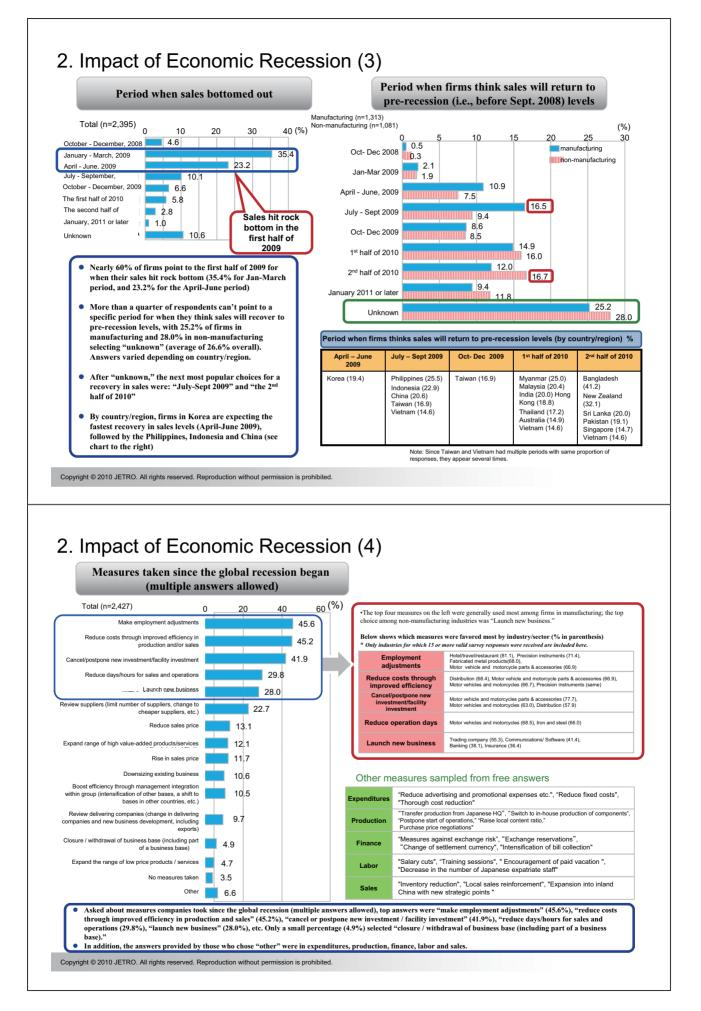
Copyright

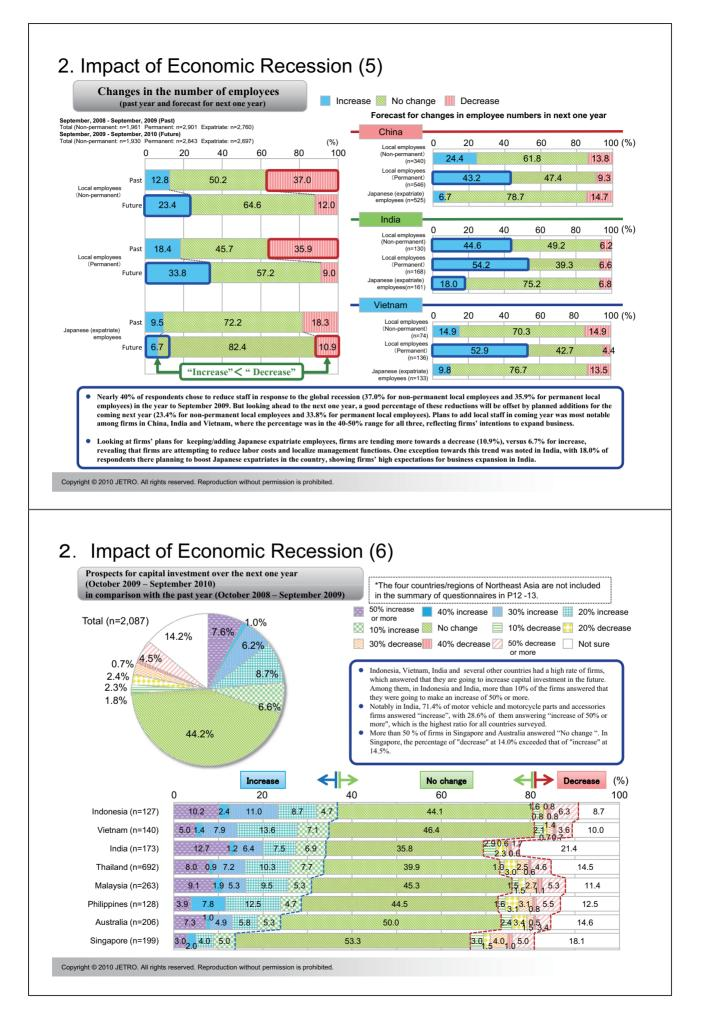
Purpose of Survey			No. of on	manias	Cate	(Co	mpanies, %
		Number of companies	No. of companies submitting valid replies		Manufacturing	Non-	Valid Responses
The purpose of this survey was to understand the current business activities of Japanese-		surveyed	Total	Share	industries	Manufacturin g industries	(%)
affiliated firms operating in Asia and Oceania and to disseminate findings widely.	Total	7,021	2,990	100.0	1,613	1,377	42.6
and to disserimente information widely.	Northeast Asia	1,788	833	27.8	504	329	46.6
Survey Methods	China	1,367	579	19.4	388	191	42.4
	Taiwan	223	106	3.6	61	45	47.5
Firms were e-mailed a URL that directed them to the survey form, which they were asked to	Korea	103	81	2.7	44	37	78.6
complete online. In certain countries, firms	Hong Kor	ig 95	67	2.2	11	56	70.5
were sent paper-based survey forms and asked to send back completed forms to JETRO.	ASEAN	4,279	1,614	54.0	915	699	37.7
	Thailand	1,572	704	23.6	417	287	44.8
Survey Period	Malaysia	903	270	9.0	166	104	29.9
September 1 <sup>st</sup> - October 15 <sup>th</sup> , 2009	Singapor	e 742	221	7.4	58	163	29.8
*until October 31 <sup>st</sup> for firms in Northeast Asia	Vietnam	290	143	4.8	92	51	49.3
	Philippine	es 298	130	4.4	89	41	43.6
Response Rate	Indonesia	a 455	129	4.3	87	42	28.4
A total of 7,021 Japanese-affiliated firms in 17	Myanma	r 19	17	0.6	6	11	89.5
countries/regions in Asia and Oceania (listed to the right by region) were sent questionnaires,	Southwest Asia	489	254	8.5	128	126	51.9
with 2,990 offering valid responses, a 42.6%	India	347	177	5.9	79	98	51.0
response rate.	Sri Lanka	a 64	27	0.9	19	8	42.2
Remarks	Pakistan	33	26	0.9	13	13	78.8
	Banglades	sh 45	24	0.8	17	7	53.3
The four countries/regions of Northeast Asia (China, Taiwan, Korea and Hong Kong) are	Oceania	465	289	9.7	66	223	62.2
excluded from some of the summaries of questionnaires in this report.	Australia	353	218	7.3	50	168	61.8
Note: Figures in the diagrams have been rounded off, so percentages may not necessarily add up to 100.	New Zeala	nd 112	71	2.4	16	55	63.4

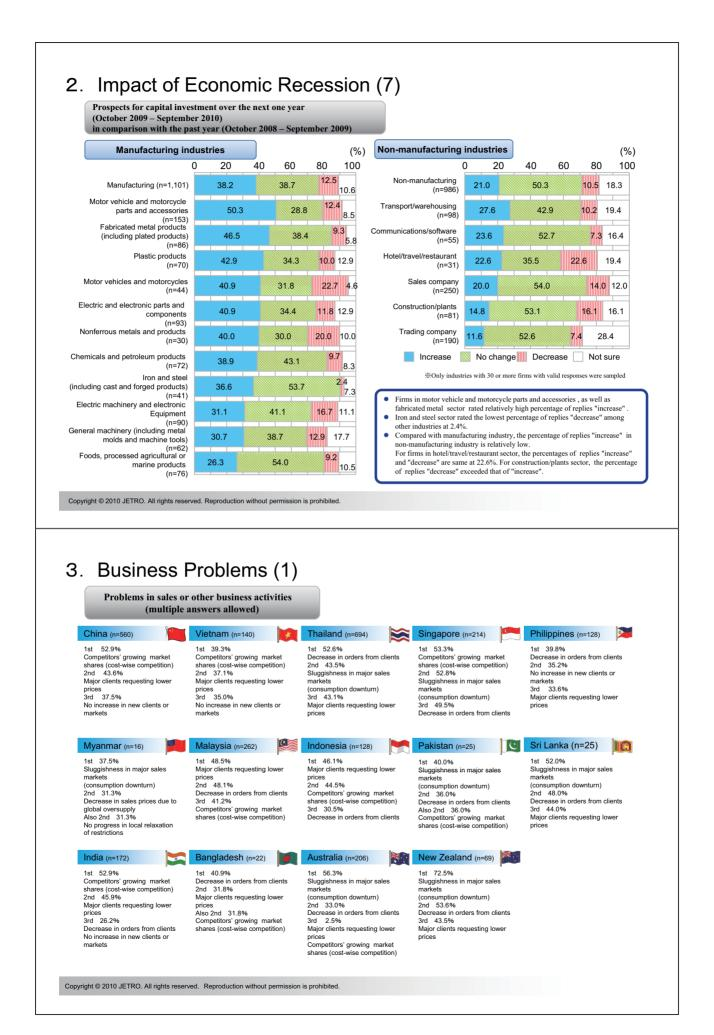


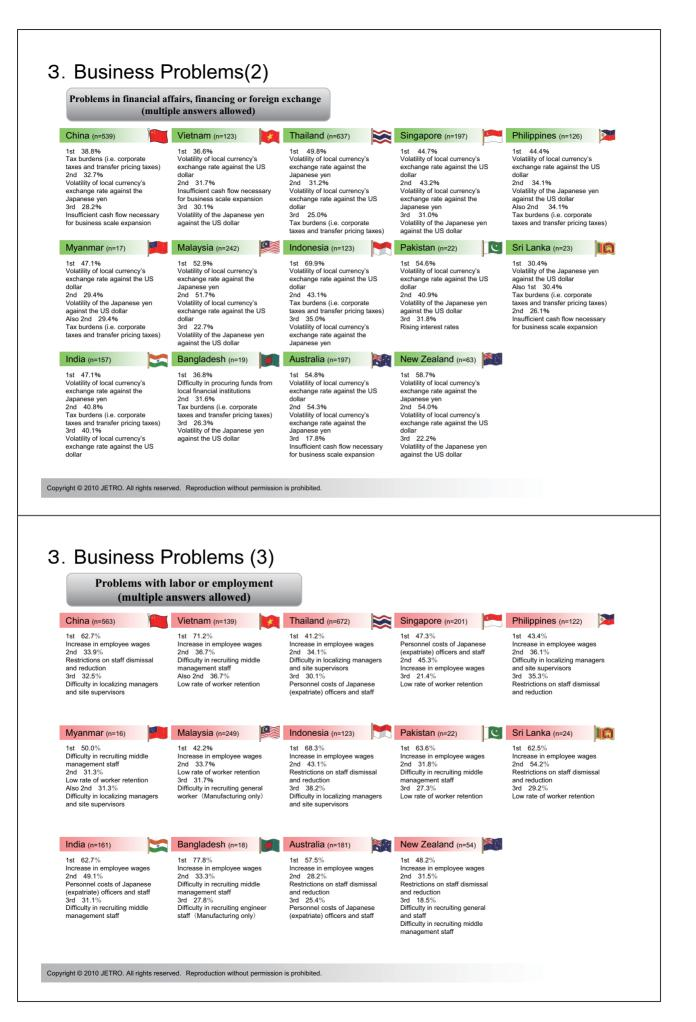




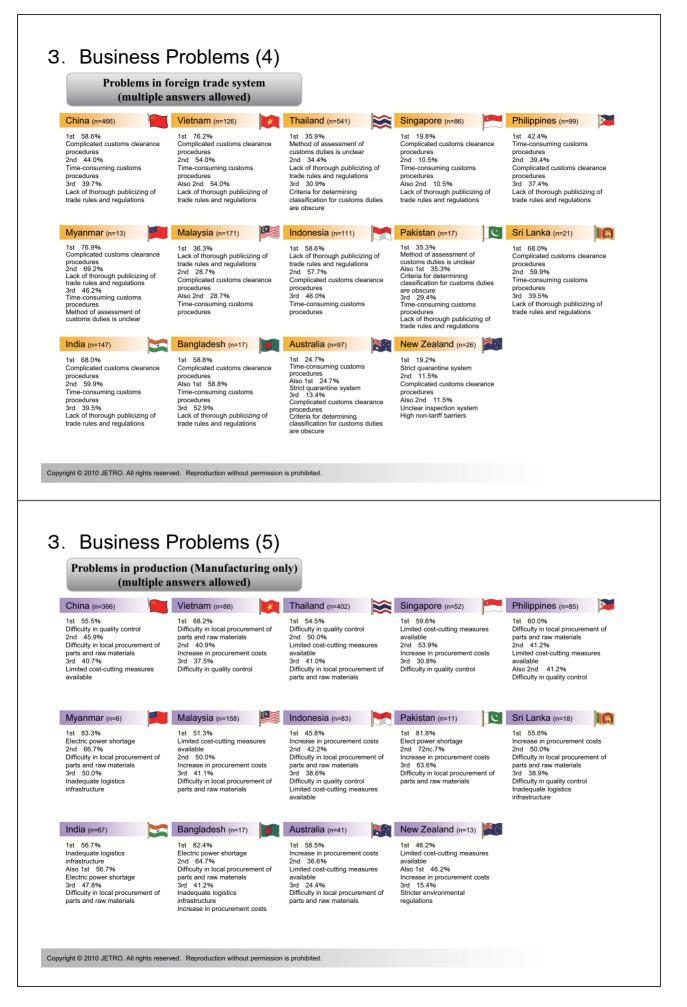








-8-



Busi Problem		alization of manage	emen	t f	*The four	countries/regions of Northeas	t Asia are	not included in the	summary of
	(multiple a	inswers allowed)			this questi	onnaire.			
Vietnam (n=* 1st 57.8% Difficulty in recrustaff 2nd 54.8% No progress with of local staff3rd	uiting executive	Thailand (n=666) 1st 60.2% No progress with developmen of local staff 2nd 41.9% Difficulty in recruiting executive staff	it re	Singapore (n=186) 1st 46.2% No progress with develop of local staff 2nd 30.7% Difficulty in recruiting exe staff		Philippines (n=118) 1st 55.1% No progress with developm of local staff 2nd 48.3% Difficulty in recruiting execu staff		Myanmar (n=14 1st 78.6% No progress with d of local staff 2nd 64.3% Difficulty in recruitin staff	evelopment
Low-level langua (Japanese and I		3rd 33.6% Low-level language ability (Japanese and English)		3rd 30.1% No progress with the tran authority from head office local level	nsfer of e to	3rd 22.9% A high turnover rate of executive staff		3rd 28.6% Capabilities in dev products and servi	
Malaysia (n=	=228)	Indonesia (n=118)		Pakistan (n=17)	Ċ	Sri Lanka (n=25)		India (n=152)	
1st 59.2% No progress with of local staff 2nd 47.4% Difficulty in recru staff 3rd 24.6% Capabilities in Ic and marketing a	uiting executive	1st 57.6% No progress with developmen of local staff 2nd 50.0% Difficulty in recruiting executive staff 3rd 27.1% Capabilities in local planning and marketing are weak	re .	1st 52.9% Difficulty in recruiting exe staff 2nd 23.5% A high turnover rate of executive staff Also 2nd 23.5% Difficulty in reduction of Japanese expatriate staff		1st 64.0% No progress with developm of local staff 2nd 32.0% Difficulty in recruiting execu staff 3rd 24.0% Capabilities in local plannin and marketing are weak	tive	1st 44.7% Difficulty in recruitii staff Also 1st 44.7% No progress with d of local staff 3rd 23.7% A high turnover rat executive staff	evelopment
Bangladesh	1 (n=18)	Australia (n=167)	K	New Zealand (n=44	) 🔭				
1st 50.0% No progress with of local staff 2nd 38.9% Capabilities in lo and marketing a 3rd 33.3% Difficulty in recru staff	ocal planning are weak	1st 39.5% Difficulty in recruiting executivi staff 2nd 25.8% No progress with developmen of local staff 3rd 25.2% No progress with the transfer authority from head office to	re it of	1st 38.6% No progress with develop of local staff 2nd 34.1% Difficulty in recruiting exe staff 3rd 25.0% No progress with the tran authority from head office	cutive				
						countries/regions of Northeas	t Asia are	e not included in the	summary of
Inve	stment	Environme investment environ	ent	(1)	questionna Only coun	countries/regions of Northeas aires in P20 - 21. tries for which 30 or more valid a	survey res	ponses were received a	re shown here.
Inve	stment tages in the (multiple a	Environme investment environ nswers allowed)	ent	(1)	questionna Only coun	aires in P20 - 21. tries for which 30 or more valid s	survey res	ponses were received a % of firms pointed are	re shown here. colored.
Inve	stment tages in the (multiple a	Environme investment environ nswers allowed)	ent	(1)	questionna Only coun	aires in P20 - 21. tries for which 30 or more valid s	survey res	ponses were received a % of firms pointed are In In deve	re shown here. colored. dia, notably a loping market,
Inve: Advant	stment tages in the (multiple a	Environme investment environ nswers allowed)	ent	(1) <sup>3</sup> Pr 2rd An abundance of staff due to k	questionna Conly coun ercentages a ow costs(45.8)	aires in P20 <sup>-</sup> 21. tries for which 30 or more valid re shown in ( ). Choices that mor are	survey res re than 50°	ponses were received a 6 of firms pointed are In In deve and its la	re shown here. colored. dia, notably a loping market, n Indonesia with rgest population
Inve: Advant	stment tages in the (multiple a Upper:manufacturing	Environme investment environ nswers allowed)	ent	(1) (1) 2nd An abundance of talf due to k Stable political and social con Piciny of partner comparise (c comparise (kame as above)	questionna 6 Only coun ercentages a bw costs(45.8) ditions(22.5) telivering	aires in P20 <sup>-</sup> 21. tries for which 30 or more valid 1 re shown in ( ). Choices that mor Plenty of partner companies companies(21.7) English is widely spoken (7.6	survey res re than 50° d (delivering	ponses were received a % of firms pointed are in In In deve and i its la in Al scale poter	re shown here. colored. dia, notably a loping market, n Indonesia with rgest population SEAN, "Market / Growth tital " was
Inve: Advant	stment tages in the (multiple a Upper:manufacturing Lower: non- manufacturing n=83	Environme investment environ inswers allowed) Ist	ent ment	(1) 2nd An abundance of staff cida to b Stable political and social conc Plenty of partner comparise (	questionna Conly coun ercentages a pow costs(45.8) ditions(22.5) delivering pow costs(same	aires in P20 <sup>-</sup> 21. tries for which 30 or more valid s re shown in ( ). Choices that mor are Plenty of partner companies companies(21.7) English is widely spoken (7.6)	survey res re than 50 <sup>4</sup> (delivering 3)	ponses were received a % of firms pointed are and i its la scale poter point	re shown here. colored. dia, notably a loping market, n Indonesia water set population SEAN, "Market / Growth tital " was ed as number one in both
Inve: Advant	stment tages in the (multiple a Upper:manufacturing Lower: non- manufacturing n=83 n=40	Environme investment environ nswers allowed) Ist Market scale / Growth potential (66.3) Market scale / Growth potential (62.5)	ent ment	(1) An abundance of staff due to k Stable political and social corr plenty of partner companies (companies)(same as above) An abundance of staff due to k above)	questionna Conly coun ercentages a pow costs(45.8) attions(22.5) telivering pow costs(same )	aires in P20 <sup>-</sup> 21. tries for which 30 or more valid 1 re shown in ( ). Choices that mor Plenty of partner companies companies)(21.7) English is widely spoken (7.6 as A good living environment fo (3.6)	survey res re than 50° d (delivering 3) r expatriate	staff	re shown here. colored. dia, notably a loping market, n Indonesia with rgest population gest Population SEAN, "Market / Growth tital " was
Inve: Advant Country Indonesia Malaysia	stment tages in the (multiple a Upper :manufacturing n=83 n=40 n=184 n=95	Environme investment environ nswers allowed) Ist Market scale / Growth potential (65.3) Market scale / Growth potential (65.3) Etable political and social conditions(72.0 English is widely spoken(76.8)	ent ment	(1) (1) (1) (1) (1) (1) (1) (1)	questionna <pre>{ Only coun</pre>	aires in P20 <sup>-</sup> 21. tries for which 30 or more valid s re shown in ( ). Choices that more Plenty of partner companies Companies/(21.7) English is widely spoken (7.6 A good living environment for (36.6) A good living environment for (46.3) Taxincentives %1	survey res re than 50° d (delivering 3) r expatriate	staff	re shown here. colored. dia, notably a loping market, n Indonesia with rgest population SEAN, "Market / Growth tial " was ed as number one in both ifacturing and manufacturing
Inve: Advant country Indonesia	stment tages in the (multiple a Lower : non- manufacturing n=83 n=40 n=164	Environme investment environ nswers allowed) Ist Market scale / Growth potential (82.5) Market scale / Growth potential (82.5) Stable political and social conditions(72.0)	ent ment	(1) 3 2nd 2nd 5 5 5 5 5 1 5 1 5 1 5 1 1 1 1 1 1 1 1 1 1 1 1 1	questionna <pre>{ Only coun ercentages a ow costs(45.8) ditions(22.5) felivering ow costs(same ) ditions(71.6) ow costs(40.9)</pre>	aires in P20 <sup>-</sup> 21. tries for which 30 or more valid s re shown in ( ). Choices that mor Plenty of partner companies companies(21.7) English is widely spoken (7.6 A good living environment for A good living environment for A good living environment for (6.6.) (6.2)	survey res re than 50° d (delivering 3) r expatriate	staff ponses were received a % of firms pointed are In In Geve and its la scale point point meri man non- indu	re shown here. colored. dia, notably a loping market, n Indonesia with rgest population SEAN, "Market / Growth tial " was ed as number one in both ifacturing and manufacturing
Inve: Advant Country Indonesia Malaysia Philippines	stment tages in the (multiple a Upper :manufacturing 	Environme investment environ nswers allowed) Ist Market scale / Growth potential (65.3) Market scale / Growth potential (65.3) Market scale / Growth potential (65.3) Etable political and social conditions(72.0 English is widely spoken(76.8) English is widely spoken(86.2)	ent ment	(1) Register and the set of the	questionna 5 Only coun ercentages a bw costs(45.8) ditions(22.5) felivering belivering ) ditions(71.6) ow costs(40.9) ow costs (48.7)	aires in P20 <sup>-</sup> 21. tries for which 30 or more valid s re shown in ( ). Choices that mor Plenty of partner companies companies(21.7) English is widely spoken (7.6 A good living environment for A good living environment for A good living environment for (6.6.2) (6.6.2)	survey res re than 50° d (delivering 3) r expatriate	staff In M Sing Viet and Viet Area of Sing Viet	re shown here. colored. dia, notably a loping market, n Indonesia with rgest population EAN, "Market / Growth tital " was ed as number one in both fracturing and manufacturing and manufacturin
Inve: Advant Country Indonesia Malaysia	stment tages in the (multiple a Upper :manufacturing n=83 n=40 n=164 n=95 n=88 n=39	Environme investment environ nswers allowed) Ist Market scale / Growth potential (96.3) Market scale / Growth potential (92.5) Itable political and social conditions(72.0 English is widely spoken(76.8) English is widely spoken(76.8) English is widely spoken(76.9)	ent ment	(1), 2nd An abundance of staff due to k Stable political and social conc plenty of partner companies ( companies)(same as above). An abundance of staff due to k above). English is widely spoken (68.9 Stable political and social conc An abundance of staff due to k An abundance of staff due to k An abundance of staff due to k	questionna <pre>{ Only coun ercentages a bw costs(45.8) itions(22.5) felivering bw costs(same ) itions(71.6) ow costs(40.9) ow costs(48.7)</pre>	aires in P20 <sup>-</sup> 21. tries for which 30 or more valid s re shown in ( ). Choices that more Plenty of partner companies companies/(21.7) as Plenty of partner companies (21.7) as plenty of partner companies (2	survey res re than 50° d (delivering 3) r expatriate r expatriate	staff	re shown here. colored. dia, notably a loping market, n Indonesia with rgest population EAN, "Market / Growth tial " was ed as number one in both facturing and manufacturing and manufacturing stries. falaysia, rapore, nam, Australia New Zealand, ble political social
Inve: Advant Country Indonesia Malaysia Philippines	stment tages in the (multiple a upper manufacturing n=83 n=40 n=164 n=95 n=88 n=39 n=58	Environme investment environ inswers allowed) Ist Market scale / Growth potential (96.3) Market scale / Growth potential (92.5) Itable political and social conditions(72.0 English is widely spoken(76.8) English is widely spoken(76.9) Stable political and social conditions(86.2 Stable political and social conditions(86.2	ent ment	(1), (1),	questionna <pre>{ Only coun ercentages a ow costs(45.8) itions(22.5) leilvoring ow costs(45.8) itions(71.6) ow costs(40.9) ow costs(40.9) ow costs(48.7) expatriate staff nglish (63.9)</pre>	aires in P20 <sup>-</sup> 21. tries for which 30 or more valid 4 re shown in ( ). Choices that mor  Plenty of partner companies companies(21.7)  English is widely spoken (7.6 A good living environment fo (3.6.9) A good living environment fo (3.6.9) High quality staff(23.1) English is widely spoken (80 A good living environment fo (3.6.2) A good living	survey res te than 50° (delivering 3) r expatriate 1.3) r expatriate	staff arefull	re shown here. colored. dia, notably a loping market, n Indonesia with rgest population SEAN, "Market / Growth SEAN, "Market / Growth anufacturing and manufacturing and manufacturing and manufacturing and manufacturing tries.
Inve: Advant Country Indonesia Malaysia Philippines	stment tages in the (multiple a Upper :manufacturing n=83 n=40 n=164 n=95 n=88 n=39 n=58 n=155	Environme investment environ inswers allowed) Ist Market scale / Growth potential (86.3) Market scale / Growth potential (86.3) Market scale / Growth potential (82.5) Stable political and social conditions(72.0 English is widely spoken (76.8) English is widely spoken (76.9) English is widely spoken (76.9) Stable political and social conditions(86.2) English is widely spoken (76.9)	ent ment	(11) (1)) (1))	questionna Conly coun ercentages a ow costs(45.8) ditions(22.5) felivering ow costs(45.8) ditions(21.6) ow costs(40.9) ow costs(40.9) ow costs(48.7) expatriate staff nglish (63.9) iate staff felivering	aires in P20 - 21.  Tries for which 30 or more valid s re shown in ( ). Choices that more  Plenty of partner companies  Comparies(21.7)  Plenty of partner companies	survey res te than 50° (delivering 3) ) a) ) a) ) a) ) a) ) a) ) a) ) a)	staff	re shown here. colored. dia, notably a loping market, n Indonesia with rgest population SEAN, "Market / Growth SEAN, "Market / Growth manufacturing stries. falaysia, tayore, nam, Australia New Zealand, ble political social ditions" was y evaluated.
Inve: Advant Country Indonesia Malaysia Philippines Singapore	Stment tages in the (multiple a upper :manufacturing Lower : non- manufacturing n=83 n=40 n=164 n=95 n=88 n=58 n=155 n=155 n=409 n=273	Environme investment environ nswers allowed) Ist Market scale / Growth potential (66.3) Market scale / Growth potential (66.3) English is widely spoken (76.3) English is widely spoken (76.3) English is widely spoken (76.3) Stable political and social conditions(86.2) English is widely spoken (76.3) Stable political and social conditions(86.4 Planty of partner companies (delivering companies)(47.4) Market scale / Growth potential(64.5)	ent ment	(1) 3 4 4 4 5 5 5 5 5 5 5 5 5 5 5 5 5	questionna Conly count ercentages a ow costs(45.8) ditions(22.5) failons(22.5) failons(21.6) ow costs(40.9) ow costs(40.9) ow costs(40.9) ow costs(40.9) ow costs(48.7 excentrate staff failons(71.6) interest and pagish (63.9) interest and pagish (63.9) pagish (63	aires in P20 - 21.  tries for which 30 or more valid s re shown in ( ). Choices that mor  Plenty of partner companies companies(21.7)  English is widely spoken (7.6  A good living environment fo (3.6.)  A good living environment fo (46.3)  Tax incentives%1  A good living environment fo (59.4)  Market scale / Growth potent  Market scale / Growth potent  Cas incentives%1  English is widely apoken (80  A good living environment fo (59.4)  Developed infrastructure%2  Tax incentives%1	survey res te than 50° (delivering 3) ) a) ) a) ) a) ) a) ) a) ) a) ) a)	staff	re shown here. colored. dia, notably a loping market, n Indonesia with gest population SEAN, "Market / Growth tital " was ed as number one in both facturing and manufacturing
Inve: Advant Country Indonesia Malaysia Philippines Singapore	Stment tages in the (multiple a Upper :manufacturing n=83 n=40 n=184 n=95 n=58 n=155 n=409	Environme investment environ nswers allowed) Ist Market scale / Growth potential (66.3) Market scale / Growth potential (66.3) Market scale / Growth potential (66.3) English is widely spoken (76.3) English is widely spoken (76.3) English is widely spoken (76.9) Stable political and social conditions(88.4 Plenty of partner companies (delivering companies)(47.4) Market scale / Growth potential(64.5)	ent ment	(11) (1)) (1))	questionna <pre>{ Only coun ercentages a ow costs(45.8) itions(22.5) ielivering ow costs(45.8) itions(71.6) ow costs(40.9) ow costs(40.9) ow costs(40.9) ow costs(48.7) expatriate staff ielivering iate staff ielivering iate staff ielivering iate staff ielivering iate staff</pre>	aires in P20 - 21.	survey res d (delivering 3) r expatriate r expatriate (20.5)	staff	re shown here. colored. dia, notably a loping market, n Indonesia with rgest population EAN, "Market / Growth tital " was ed as number one in both fracturing and manufacturing and manufacturin
Inve: Advant County Indonesia Malaysia Philippines Singapore Thailand Vietnam	Stment tages in the (multiple a upper:manufacturing n=83 n=40 n=164 n=95 n=58 n=155 n=155 n=409 n=273 n=90 n=48 n=77	Environme investment environ inswers allowed) Ist Market scale / Growth potential (96.3) Market scale / Growth potential (92.5) Itable political and social conditions(72.0 English is widely spoken(76.8) English is widely spoken(76.8) English is widely spoken(76.9) Stable political and social conditions(86.2 English is widely spoken(76.9) Stable political and social conditions(86.2 English is widely spoken(76.9) Stable political and social conditions(86.2 English is widely spoken(76.9) Stable political and social conditions(86.2 Stable political and social conditions(86.4 Plenty of partner companies (delivering comparise)(77.6) Stable political and social conditions(7.1) Stable political and social conditions(7.1)	ent ment	(1) 3 3 3 4 4 4 4 4 5 5 1 5 1 5 1 5 1 5 1 1 1 1 1 1 1 1 1 1 1 1 1	questionna <pre>{ Only coun ercentages a ow costs(45.8) ations(22.5) felivering ow costs(45.8) ) titons(71.6) ow costs(40.9) ow costs(40.9) ow costs(48.7 expatriate staff felivering expatriate staff sepatriate staff ow costs(38.9) (same as abo ((64.6) )</pre>	aires in P20 - 21.  Tries for which 30 or more valid s re shown in ( ). Choices that more Plenty of partner companies companies/(21.7)  English is widely spoken (7.6  A good living environment fo (46.3)  Tax incentives%1 (35.2)  High quality staff(23.1)  English is widely spoken (80  A good living environment fo (59.4)  Market scale / Growth potent  Tax incentives%1 (24.4)  Tax incentives%1 (24.4)  Tax incentives%1 (24.4)	survey res (delivering 3) r expatriate r expatriate (dollowering (	staff	re shown here. colored. dia, notably a loping market, n Indonesia with rgest population EAN, "Market / Growth tial " was ed as number one in both fracturing and manufacturing tries. falaysia, rapore, nam, Australia New Zealand, ble political social litions" was ly evaluated. e than 40% of ondents in land pointed my of partner panies (deliverin panies)", while
Inve: Advant Country Indonesia Malaysia Philippines Singapore Thailand	Stment tages in the (multiple a upper manufacturing n=83 n=40 n=164 n=95 n=88 n=58 n=58 n=155 n=409 n=273 n=90 n=48	Environmee investment environ nswers allowed) Ist Market scale / Growth potential (66.3) Market scale / Growth potential (66.3) Market scale / Growth potential (62.5) English is widely spoken (76.8) English is widely spoken (76.9) Stable political and social conditions(86.2) English is widely spoken (76.9) Stable political and social conditions(86.2) English is widely spoken (76.9) Stable political and social conditions(86.4) Plenty of partner companies (delivering companies/(47.4) Stable political and social conditions(61.1) Stable political and social conditions(61.1)	ent ment	(11) An abundance of staff due to k Stable political and social como Pienty of partner companies (c companies)(came as above) An abundance of staff due to k above) Stable political and social como An abundance of staff due to k An abundance of staff due to k Market scale / Growth potentia English is widely spoken (56.3)	questionna <pre>{ Only coun ercentages a bw costs(45.8) ditions(22.5) felivering w costs(45.8) ditions(71.6) w costs(40.9) w costs(40.9) w costs(48.7) glish (63.9) iate staff selivering expatriate staff advects(38.9) u(came as abo at(64.6) ) )</pre>	aires in P20 - 21.	survey res te than 50° (delivering 3) ) r expatriate r expatriate (delivering (delivering (delivering (delivering) (delive	staff	re shown here. colored. dia, notably a loping market, n Indonesia with gest population EAN, "Market / Growth tital " was ed as number one in both fracturing and manufacturing
Inve: Advant County Indonesia Malaysia Philippines Singapore Thailand Vietnam	Stment tages in the (multiple a upper:manufacturing n=83 n=40 n=164 n=95 n=58 n=155 n=155 n=409 n=273 n=90 n=77 n=92	Environme investment environ inswers allowed) Ist Market scale / Growth potential (96.3) Market scale / Growth potential (92.5) Itable political and social conditions(72.0 English is widely spoken(76.8) English is widely spoken(76.8) English is widely spoken(76.9) Stable political and social conditions(86.2 English is widely spoken(76.9) Stable political and social conditions(86.2 English is widely spoken(76.9) Stable political and social conditions(86.2 English is widely spoken(76.9) Stable political and social conditions(86.2 Stable political and social conditions(86.4 Plenty of partner companies (delivering comparise)(77.6) Stable political and social conditions(7.1) Stable political and social conditions(7.1)	ent ment	(1) 3 3 3 4 4 4 4 4 5 5 1 5 1 5 1 5 1 5 1 1 1 1 1 1 1 1 1 1 1 1 1	questionna <pre>{ Only coun ercentages a ow costs(45.8) ditions(22.5) failvering ow costs(45.8) idiums(71.6) ow costs(40.9) ow costs(48.7) axpatriate staff selvering expatriate staff selvering scosts(38.9) idiame as abo id(64.6) ) )</pre>	aires in P20 - 21.  Tries for which 30 or more valid s re shown in ( ). Choices that more Plenty of partner companies companies/(21.7)  English is widely spoken (7.6  A good living environment fo (46.3)  Tax incentives%1 (35.2)  High quality staff(23.1)  English is widely spoken (80  A good living environment fo (59.4)  Market scale / Growth potent  Tax incentives%1 (24.4)  Tax incentives%1 (24.4)  Tax incentives%1 (24.4)	survey res d (delivering 3) r expatriate r expatriate (delivering (delivering a) (delivering (delivering a) (delivering (delivering a) (deliv	staff (In In I	re shown here. colored. dia, notably a loping market, n Indonesia with gest population SEAN, "Market J Growth tital " was ed as number one in both ffacturing and manufacturing trites. Ialaysia, agnore, nam, Australia New Zealand, ble political social litions" was ly evaluated. e than 40% of ondents in land pointed nty of partner panies (deliverin panies) ", while ercentage of nondents in other trites who referre e advantage
Inve: Advant Country Indonesia Malaysia Philippines Singapore Thailand Vietnam India	Stment tages in the (multiple a upper:manufacturing n=83 n=40 n=164 n=95 n=88 n=39 n=55 n=155 n=409 n=273 n=90 n=77 n=92 n=46	Environmee investment environ nswers allowed) Ist Market scele / Growh potential (66.3) Market scele / Growh potential (66.3) English is widely spoken (76.8) English is widely spoken (76.8) English is widely spoken (76.9) Stable political and social conditions(82.0 English is widely spoken (76.9) Stable political and social conditions(84.4 Plenty of partner companies (delivering companies/(7.4) Stable political and social conditions(61.1 Stable political and social conditions(61.1 Stable political and social conditions(61.1 Stable political and social conditions(61.1 Stable political and social conditions(61.2) Stable political and social conditions(61.3) Stable political and social conditions(61.3)	ent ment	(11) 3 Pr 2 Pr 4 An abundance of staff due to k 5 table political and social conc Picny of partner companies (c companies)(came as above). An abundance of staff due to k above). English is widely spoken (68.9 5 table political and social conc An abundance of staff due to k An abundance of staff due to k Market scale / Growth potentia English is widely spoken (66.3 English is widely spoken (65.7 English is widely spoken (65.7 English is widely spoken (65.7 English is widely spoken (65.7)	questionna <pre>{ Only coun ercentages a ow costs(45.8) itions(22.5) itions(22.5) itions(22.5) itions(71.6) ow costs(40.9) ow costs(40.9) ow costs(40.9) ow costs(40.9) itions(71.6) itions(71.6) ow costs(40.9) itions(71.6) itions(71.6) ow costs(40.9) itions(71.6) itions(71.6) ow costs(40.9) itions(71.6) ow costs(40.9) itions(71.6) ow costs(40.9) itions(71.6) itions(71.6) ow costs(40.9) itions(71.6) ow costs(40.9) itions(71.6)</pre>	aires in P20 - 21. tries for which 30 or more valid 4 re shown in ( ). Choices that mor Plenty of partner companies companies,(21.7) English is widely spoken (7.6 A good living environment fo (36.6) A good living environment fo (46.3) Tax incentives%1 (35.2) High quality staff(23.1) English is widely spoken (60 A good living environment fo (59.4) Benglish is widely spoken (60 A good living environment fo (59.4) Developed infrastructure%2 Tax incentives%1 (24.4) An abundance of staff due to Stable political and social co Developed infrastructure%2	survey res d (delivering 3) r expatriate r expatriate (delivering r expatriate (delivering (delivering (delivering r expatriate (delivering (delivering r expatriate (delivering))))))))))))))))))))))))))))))))))))	staff	re shown here. colored. dia, notably a loping market, n Indonesia with rgest population EAN, "Market / Growth tital " was ed as number one in both fracturing and manufacturing and manufacturing stries. Ialaysia, apore, nam, Australia New Zealand, ble political social litions" was ly evaluated. e than 40% of ondents in other panies (), while berecentage of ondents in other