

## OFFICE OF INTERNATIONAL BUSINESS DEVELOPMENT

# Pennsylvania & Japan A Strategic Partnership

# Strategic Location with Two Dynamic Metros



- Excellent access to the financial hub of New York City and the regulatory hub of Washington DC
- Within a day's drive (800 km) of nearly 40% of the U.S. population and 60% of the Canadian population, and 4 of the 10 largest U.S. markets.
- Only state with port access to the Atlantic Ocean (Philadelphia), Gulf of Mexico (Pittsburgh), and Great Lakes (Erie),
- "A" in Logistics Industry Health





Philadelphia boasts a concentrated mass of universities, resources for entrepreneurs and innovators, easy access to other major tech cities and markets, and an incredibly affordable cost of living compared to other tech cities across the United States.



- 80% of U.S. pharmaceutical and biotech companies have a presence
- 100+ colleges and universities,
   198 hospitals, 7 medical schools,
   4 National Cancer Institutedesignated cancer treatment centers, 15 major health systems
- #1 children's hospital in the U.S.
- Leader in Biotech, Pharma, Medical Device, Digital Health, and Gene Therapy
- \$10.5 billion spent annually in R&D





Pittsburgh's unprecedented revitalization makes it one of the country's greatest innovation hubs. While Google, Apple, Microsoft, Facebook, and Uber all have a home in Pittsburgh, the startup community is stronger than ever.



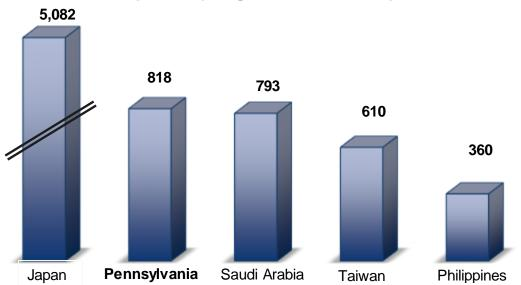
- Hotbed for tech firms seeking high-end engineering and computer talent
- Proximity to world-renowned research institutions in robotics and AI research (e.g., Carnegie Mellon University)
- Pittsburgh Supercomputing Center – only advanced computing center in the Northeast and only 1 of 5 in the nation
- Leader in Medical Devices and Regenerative Medicine (University of Pittsburgh Medical Center)



#### PENNSYLVANIA'S ECONOMY

We are the 18<sup>th</sup> Largest Economy in the World Pennsylvania's Gross State Product – USD \$818 billion

#### **Nominal GDP in Billion**



Source: World Bank 2019

Source: U.S. Bureau of Economic Analysis, GDP by State, 2019

Source: IMF, 2019




#### **IMPORT & EXPORT**



Source: WiserTrade, February 2020



#### PENNSYLVANIA'S TRADE WITH JAPAN



#### Top 5 PA Exports to Japan in 2020 (in USD)

Mineral Fuel, etc.	\$417,113,573
Optic, Photo, Medical or Surgical Equip	\$245,171,913
Pharmaceutical Products	\$115,236,383
Aircraft, Spacecraft, and Parts Thereof	\$103,364,276
Plastics and Articles Thereof	\$94,527,603
Total of <u>all</u> Commodities	\$1,668,364,166

Source: WiserTrade, March 2020



#### JAPANESE TRADE WITH PENNSYLVANIA



#### Top 5 PA Imports from Japan in 2020 (in USD)

\$688,449,345
\$393,932,569
\$247,289,809
\$246,135,512
\$74,725,520
\$2,076,287,031

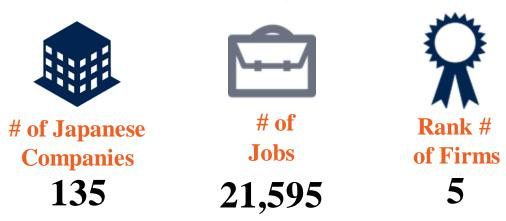
Source: WiserTrade, March 2020



#### JAPANESE INVESTMENT IN PENNSYLVANIA

## 135 Japanese companies have 407 locations in Pennsylvania providing 21,595 jobs.

- **407** Japanese-owned locations in PA, employing **21,595** people, ranks **#5** in Foreign Direct Investment in Pennsylvania for number of firms and **#4** in employees.
- 117 of these are manufacturers (28.7%). They employ 12,509 people (57.9%).





#### JAPANESE COMPANIES IN PENNSYLVANIA

#### **OLYMPUS**





























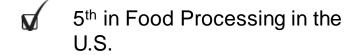








#### AGRIBUSINESS INDUSTRY SNAPSHOT



\$135.7 Billion in total economic impact

**√** 579,000+ employees

1,200+ establishments

\$1.7 Billion in exported food manufactures in 2017

Supports 1 out of every 10 jobs in Pennsylvania





#### MANUFACTURING INDUSTRY SNAPSHOT

8<sup>th</sup> largest manufacturing industry in the U.S.

6<sup>th</sup> largest manufacturing labor force in the U.S.

\$93 Billion in economic impact

√ 14,400+ manufacturing establishments

**√** 570,000+ employees

▼ Top Manufacturing Industries

- Fabricated Metals
- Machinery
- Chemicals
- Plastics & Rubber Products





#### LIFE SCIENCES INDUSTRY SNAPSHOT

- √ 2,500+ establishments
- √ 1,100+ research, testing & medical labs
- Specialized concentration in two subsectors: drugs & pharmaceuticals and research, testing & medical labs
- \$88.5 Billion economic impact





#### TECHNOLOGY INDUSTRY SNAPSHOT

- Ranks in the top 15 states for technology and innovation
- \$56.1 Billion economic impact (13th in the U.S.)
- 445,000+ net tech employment
- Pittsburgh & Philadelphia included in the 25 leading innovation centers in 2017
- Established network to support both early-stage technology-based firms and established manufacturers with funding, business, and technical expertise






#### INDUSTRY 4.0

#### Pennsylvania is Growing into a Tech Titan

- - √ 2<sup>nd</sup> highest concentration of public R&D among similarly-sized locations



- ✓ Erie



#### **Strong Research Universities**

Pennsylvania's world-class academic institutions fuel research and innovation in the Life Sciences and Tech



















- Nearly 250 postsecondary and higher education institutions
- 7 universities in World Top 100
- 2 universities in the World Top 100 Biological Sciences Program
- Among Top 5 states producing the most STEM graduates
- Among the highest-ranking states in the U.S. for life science doctoral degrees awarded
- Ranks 6<sup>th</sup> in the U.S. for foreign student enrollment (51,129 in 2017)



#### LOW-COST, HIGH QUALITY OF LIFE



#### Pennsylvania

- Ranked lowest cost of living in the Northeast US
- 3<sup>rd</sup> lowest personal income tax rate
- Most diverse state economy Bloomberg News

#### Philadelphia

- Philadelphians pay nearly 2.5 times less per square meter for comparable office space than NY
- Voted best quality of life and best city for millennials, over New York and San Francisco
- First UNESCO World Heritage City in the US

#### Pittsburgh

- Average office rent, industrial rent, cost of living index, and median home price lower than US average
- #12 for "Best Cities for Millennials in America"



#### TOOLS, EXPERTISE & RESOURCES

### Technical Assistance from Pennsylvania

- One of the largest networks of international consultants, regional and local development partners
- "Concierge Services" for introductions, connections, and customized financial assistance
- A wide range of programs and services to expand the global reach and export capacity of PA companies





#### OIBD INVESTMENT SERVICES



Aiding companies in setting up U.S. entities



Providing information on Pennsylvania's labor, average wages, business tax structure, and more



Coordinating
site and
building
searches with
regional
partners



Work with the Governor's Action Team to vet projects for business assistance programs

#### Networking with potential partners, including:



- Suppliers
- Colleges & universities
- Law firms
- Accounting firms

- Banks
- Real estate professionals
- Construction & engineering firms



#### JOINT VENTURE PARTNERSHIP PROGRAM



The PA Office of International Business Development regularly receives economic development lead opportunities originally furnished to OIBD by its authorized international representatives concerning international businesses that may be interested in:

- contracting with or
- partnering with

businesses located in Pennsylvania.

The opportunities are updated and shared every 5 weeks to our regional economic development partners across the commonwealth.



#### TOOLS, EXPERTISE & RESOURCES

Pennsylvania offers free, confidential and expert support services to companies for growing their business here.



Pennsylvania International Network

# Pennsylvania Authorized Investment Representative in Japan

#### Satoshi Takayama

Fenetre Partners, LLC.
Roppongi Mikawadai Bldg. 7F
4-8-7, Roppongi, Minato-ku, Tokyo
106-0032, JAPAN
Tel: +81-3-6863-3809

Email: info@fenetre.co.jp
Website: www.fenetre.co.jp











### Pennsylvania WORK SMART. LIVE HAPPY.

#### **David Briel**

Deputy Secretary
Office of International Business Development
Pennsylvania Department of Community &
Economic Development
<a href="mailto:dbriel@pa.gov">dbriel@pa.gov</a>
dced.pa.gov/international

